



## LARGE SPAN BUILDINGS



Commercial Industrial Agricultural Garages & Workshops Storage

1-800-374-7106 www.eversafebuildings.com



AMERICAN MADE-AMERICAN PROUD



#### LARGE SPAN BUILDING FEATURES

- Spans from 32' up to 120' wide
- A variety of attractive colors to choose from
- Heavy duty durable design
- Customizable for your unique requirements
- Fast reliable construction
- FREE Delivery and FREE installation
- Low cost future expansion option



1-800-374-7106

## About Eversafe Buildings

Eversafe Buildings has more than 20 years' experience supplying large industrial, agricultural and commercial metal buildings. Our custom LARGE SPAN trusses are engineer certified and reinforced with steel roof purlins and vertical sheeting. They are fully engineered to meet or exceed virtually any wind and snow load to pass your local structural building codes. Eversafe LARGE SPAN buildings can be custom designed for any application and include many standard features not included with buildings from other companies. Attention to detail and quality with every installation makes Eversafe's commercial metal buildings your best choice over any other.

### **Top Quality Metal Buildings**

Eversafe Buildings supplies top quality large span metal buildings that can be used for a multitude of applications requiring large spans. Whether you need a storage building, a large agricultural building, a building for manufacturing, a warehouse building, or any type of commercial structure, we have you covered. Eversafe's commercial large span buildings are available nationwide from 32' to 120' wide at the most competitive prices.

Our buildings are manufactured using only the latest technology, and stateof-the-art machinery under strict quality control procedures. We deliver and install every building with pride, using qualified factory trained and certified erectors for the best workmanship. All Eversafe frames are galvanized for superior protection against corrosion. Our steel structures are engineer certified and can be designed to meet any building code. Quality, durability, strength and honesty are what makes Eversafe the best choice for all your building needs.

Our commitment to product quality, excellence in customer service, and giving our customers the best prices is second to none. Our customer's satisfaction is our number one priority and we stand by our products with a 100% satisfaction guarantee.



2 | BUILT SAFE BUILT STRONG BUILT TO LAST

## Uses For Our Large span Buildings

Uses for our large span buildings are endless. Whether you're using your building for agricultural storage, equipment storage, industrial manufacturing or warehousing, Eversafe has you covered. Our clear span metal buildings are designed to give you the freedom you need to design the interior of your building any way you like.



**COMMERCIAL BUILDINGS** 



AGRICULTURAL BUILDINGS



**STORAGE BUILDINGS** 



GARAGE BUILDINGS & WORKSHOPS



#### **INDUSTRIAL BUILDINGS**

## **Competitive Pricing**

Eversafe Buildings offers top quality steel buildings at low, competitive prices. We offer FREE DELIVERY and FREE INSTALLATION with every building we sell. You will not find a building as high in quality at a lower price anywhere else. We back this up with our price match guarantee. Call us today at 1-800-374-7106 and we'll be more than happy to have one of our building specialists help find the right building for your needs



#### **TABLE OF CONTENTS**

COMMERCIAL BUILDINGS	4
INDUSTRIAL BUILDINGS	5
AGRICTULTURAL BUILDINGS	6
STORAGE BUILDINGS	7
GARAGE BUILDINGS & WORKSHOPS	8
STANDARD BUILDING FEATURES	9
CERTIFIED BUILDINGS	10
FLORIDA HURRICANE BUILDINGS	11
BUILDING OPTIONS	12
SUPERIOR AMERICAN QUALITY	14



1-800-374-7106



#### **BUILDING** FEATURES

Easily Customize Your Commercial Steel Building by choosing your building size and style as well as the accessories and special features you would like to add. You can also select the colors for your building making it simple to match it to any other structures on your property. We offer hybrids that combine an enclosed garage with a roof only porch or lean-to. Every Eversafe steel building is fabricated with galvanized steel, offering maximum defense from corrosion and rust.

#### **Customizable Options:**

Colors : Sidewalls, endwalls, trim and doors

Accessories : Windows, walk doors, rollup doors, insulation

Special Features : Two-tone wainscot

Building Extensions : Roof Only and Enclosed Lean-Tos, Roof Only Porches



1-800-374-7106

## **Commercial Buildings**



Eversafe's line of large span structures are perfect for any commercial garage steel building project.

Our large span buildings can easily be built tall enough to fit over the road trucks and oversized equipment.



#### BUILT SAFE BUILT STRONG BUILT TO LAST



Our buildings are versatile and can be designed with open walls like this pavilion style metal building.

Wide openings can be engineered to allow easy access for oversized vehicles and equipment.



4 | BUILT SAFE BUILT STRONG BUILT TO LAST

## Metal Industrial Buildings

This Industrial storage building was designed with a large opening to allow for oversized trucks and tractors.





Large garage doors can be added to end walls or sidewalls allowing for easy in and out access for large equipment like forklifts and other heavy machinery.

#### BUILT SAFE BUILT STRONG BUILT TO LAST



#### **BUILDING FEATURES**

Eversafe Buildings can install any size structure you need. Select from our many standard styles or we can build based on your own custom design. We can handle any industrial application from small utility buildings used to cover wells and generators to huge recycling centers, warehouses and manufacturing facilities. Our buildings are all steel and use durable finishes and coatings so that your building looks great for years to come.

Eversafe's large span industrial buildings are commonly used for welding shops; sawmill operations, refineries and trucking terminals. Whatever your application is, we will supply and construct your building in the shortest time possible.

Our versatile industrial metal building kits can be installed right next to existing buildings and walls.





1-800-374-7106



#### **BUILDING** FEATURES

Eversafe's large span agricultural buildings are manufactured using the highest quality steel, coatings and finishes. This ensures you will receive the strongest and most durable farm metal building available in the industry. Our farm building kits are engineered to match your custom design and specifications then delivered right to your jobsite with installation starting the moment the building is delivered.

You can select a standard metal barn which is the most economical and then choose which options and features you want to incorporate into the design, or you can submit your own custom plans, the choice is yours. Eversafe's prefab metal building kits are erected quickly saving you tremendously on labor costs and eliminating the material waste that is typical on a wood-frame construction. The heavy duty hot dip galvanized steel frames offer long term protection for your building against structural corrosion and the high maintenance costs caused by wood rot or member warping.



Large Span Agricultural Buildings

Wide open centers with lower height lean-tos are perfect for metal horse barns.

Our flexible design allows for metal barns to be constructed that have wide and tall door openings.







1-800-374-7106



Here is an Eversafe agricultural shop metal building with a rollup door, walkdoor, window and a loafing shed attached.

## Large Steel Warehouse Buildings

## And Storage Buildings

This metal storage building is configured with one sidewall rollup door and one walk door.





Pavilion style storage metal buildings are great for areas that are hot most of the year. These are a great way to protect your expensive investments



#### **BUILDING** FEATURES

Eversafe's large metal warehouse buildings are designed to meet your exact size specifications with a large range of door configurations to choose from. One or more rollup doors can be added to sidewalls and end walls and walk doors can be placed where you need them. We supply structures that have open wall conditions such as storage buildings with one or both end walls open eliminating the need for garage doors. Another common configuration is to have an enclosed metal storage building with a lean-to that has an open side for easy vehicle access.

#### BUILT SAFE BUILT STRONG BUILT TO LAST

This simple design is one of the most common configurations for storage steel buildings with one large garage door centered in the endwall.





1-800-374-7106



#### **BUILDING FEATURES**

Large metal garages and workshop buildings are the most popular of our customer's applications for Eversafe large span buildings. Our large span design allows for several garage doors and walk doors to be placed on the walls. Eversafe's clear span design which has no interior support posts to get in the way lets you have a lot more flexibility in the design of your floor plan. As always you have your choice of a variety of colors for the walls, roof and trim.

#### **Customizable Options:**

Colors : Sidewalls, end walls, trim and doors

Accessories : Windows, walk doors, rollup doors, insulation

Special Features : Two-tone wainscot

Building Extensions : Roof Only and Enclosed Lean-Tos, Roof Only Porches

## Large Commercial Steel Garage Buildings

## And Metal Workshops

Eversafe's garage metal buildings can be designed with as many doors as you need.





Our versatile design allows you to park your vehicles out of the weather without the need for doors.

#### BUILT SAFE BUILT STRONG BUILT TO LAST

Our garage and workshop metal buildings can be designed for recreation like this pavilion style structure.





1-800-374-7106

## **Standard Building Features**

#### **ROOF STYLE**

Our large span buildings come standard with a vertical roof.



#### ANCHORING

All Eversafe steel buildings come with standard 6' concrete anchors



#### BUILT SAFE BUILT STRONG BUILT TO LAST

All Eversafe large span buildings come with heavy duty web trusses designed to provide the strength required to meet heavy snow and high wind loads.





#### **BUILDING FEATURES**

Eversafe large span structures are manufactured using a heavy duty double truss system and a vertical roof design for added strength. We supply 6" concrete anchors allowing you to attach your building directly to a concrete pad with perimeter footer. The framing is all galvanized for maximum protection against corrosion and rusting. Eversafe offers a variety of colors allowing you to a variety of colors allow you to compliment or match the other buildings in the area and a two coat-wainscoating can be added to dress the building up further.

You can add garage doors, walk doors, windows and insulation. You can also check out our FREE ACCESSORY GUIDE for information on several garage building accessories.

Call us today at 1-800-374-7106 for more information and prices on our buildings and accessories.



1-800-374-7106



## **Certified Buildings**

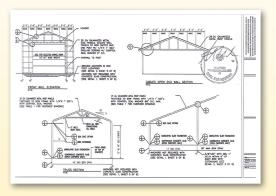


Eversafe's Certified Buildings can be engineered to meet specific snow and wind load requirements and meet the local code. If you live in an area that requires a permit then you will most likely need a certified building.

#### **CERTIFIED BUILDING FEATURES**

Eversafe's Certified Buildings can be engineered to meet specific snow and wind load requirements and meet the local code. If you live in an area that requires a permit then you will most likely need a certified building.

Whether you are in New Hampshire, Florida or California our engineers can furnish stamped plans for building permit approval.



Eversafe can also provide engineering stamped drawings.



1-800-374-7106



If you live in an area that requires an engineers stamp from your state we can provide that as well. Please investigate with your local building department to see if they require this.

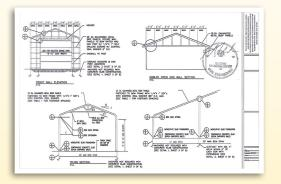
No matter what your additional level of engineering support is needed Eversafe has you covered.

Call one of our experienced building specialists at 1–800-374-7106 today to get more information on our certified buildings.

## Florida Hurricane Certified Buildings

Eversafe offers buildings that are certified from 150mph up to 180mph hurricane certification. All buildings in Florida come standard with heavy duty 26 gauge galvanized steel sheeting to meet those heavy hurricane wind load requirements.





All buildings installed in Florida include a full set of drawings that are used to pull a building permit

# EVERSAFE BUILT SAFE BUILT STRONG BUILT TO LAST

#### FLORIDA HURRICA CERTIFIED BUILDING FEATURES

Florida Hurricane Certified Building Features:

- Heavy Duty 26 Gauge Steel Roof & Wall Sheeting
- Certified for 150 to 180 mph
- Florida Engineer Certified Stamped Drawings

All of the drawings that come with an Eversafe Building in Florida come stamped by a Florida Certified Engineer, guaranteed to pass virtually any building code requirement in Florida.



If you're looking for a building designed to meet the high hurricane winds in Florida, we have the building for you. Every Eversafe Building installed in Florida is certified by a Florida State Certified Engineer to meet the strict building code requirements called out by virtually any Florida Building Department. Whether you're looking for a small garage to protect your vehicles from the damaging sun, a workshop you can use to get out of the heat, or just a storage building call one of our experienced building specialists at 1–800-374-7106 today to get more information on your hurricane rated Eversafe steel building.





## **Standard Building Features**



#### **FREE DELIVERY**

Every Eversafe steel building is delivered to your door at no charge. No matter the size of your building, we will deliver it to your door and offload all of the building materials.

#### **BUILDING FEATURES**

Eversafe's large span metal buildings are shipped directly to your jobsite and installed on your pad for no additional cost. The steel truss frame system is designed with the highest grade, heavy duty 14 gauge & 12 gauge steel. The roof and wall sheeting is available in 29 gauge and 26 gauge steel and in a variety of colors.

Call 1-800-374-7106 today to speak with a Building Specialist for the best prices and more information on our metal buildings.

#### **FREE INSTALLATION\***

Included in the price of every Eversafe steel building is installation. Let the experts handle the heavy lifting for you. Once the building materials are delivered and offloaded our crew will get right to work building your new steel building.



#### BUILT SAFE BUILT STRONG BUILT TO LAST



1-800-374-7106



#### 12 & 14 GAUGE STEEL FRAMING

Our standard steel truss frame system comes in strong 12 & 14 gauge galvanized steel

#### **ROOF & WALL SHEETING**

Standard roof and wall sheeting is available in 26 gauge 29 gauge galvanized steel, and is available in a variety of beautiful colors to match any other buildings on your property.

\*Please note: Customers must provide a lift during the installation of our large span buildings.



#### 12 | BUILT SAFE BUILT STRONG BUILT TO LAST

## **Building Options**



#### **GARAGE DOORS**

Eversafe Buildings offers roll up style garage doors which retract into a cylinder shape above the door opening. They come in a variety of sizes from 6' x 6' to 10' x 10'. We also offer commercial sized doors that are chain driven. These doors are available in sizes that range from 12' x 12' up to and 21' x 18'.

#### WALK DOORS

Eversafe walk doors are 36" wide x 80" high and are available with and without a 10" x 10" diamond shaped window.

				II.
				L
-	_	_	_	



#### WINDOWS


Eversafe heavy duty windows come 30" x 30" and will give your steel building a more appealing and finished look and are a great feature to allow natural light into your building without the need for electricity.

#### **INSULATION**

Eversafe Buildings offers insulation for your metal building. Installing insulation in your steel building can add many benefits:

- Blocks Radiant Heat.
- Great way to moderate the temperature inside your building
- Reduces heat flow which lowers your cost for heating or cooling.
- Reduces condensation; which helps to avoid mold buildup and metal corrosion.

\*Not all door sizes are available in all areas





#### **BUILDING FEATURES**

Eversafe offers standard metal building accessories such as garage doors, walkdoors, windows and insulation. You can place the rollup doors in several places on your building walls and they can be ordered in a range of colors. There are plenty of products that are used in metal garages and workshops that you can find online and at local retailers. Check out our FREE ACCESSORIES GUIDE with a description and pictures of many of these products as well as where to buy them.

Call us today at 1-800-374-7106 for prices and more information on our metal buildings and accessories.



1-800-374-7106



## **Superior American Quality**



Only the latest technology is used by the factories to manufacture metal garages, steel storage buildings and large span commercial steel buildings.

Eversafe's steel buildings are manufactured using only the finest grade American made steel, no cheap inferior imported materials. The factories only employ 100% American labor and every building is made with conscientious rigid quality control.

Only hot dipped galvanized steel is used to manufacture the frame and roof & wall panels on our buildings, meaning all of our buildings offer great protection against rust and corrosion.



#### BUILT SAFE BUILT STRONG BUILT TO LAST



1-800-374-7106



Rigid quality control and strict tolerances produce reliable top quality metal buildings.

COMMERCIAL INDUSTRIAL AGRICULTURAL GARAGES & WORKSHOPS STORAGE

Eversafe Buildings supplies top quality large span metal buildings that can be used for a multitude of applications. Whether you need a large storage building, a large agricultural building, a building for manufacturing, a warehouse, or any type of metal building, we have you covered. Eversafe offers top quality steel buildings with installation at super low pricing.

Our buildings are manufactured using only the latest technology, and state-of-the-art machinery. We deliver and install every building with pride, using the best materials on the market. When you choose Eversafe you're choosing the best. Our steel structures are engineer certified and are guaranteed to pass virtually any building code. Quality, durability, strength and honesty are what makes Eversafe the best choice for all your building needs.

Our commitment to product quality, excellence in customer service, and giving our customers the best prices is second to none. Our customer's satisfaction is our number one priority and we stand by that with a 100% guarantee.



## **EVERSAFE** BUILDINGS

4651 Woodstock Rd. Suite 208 Roswell, GA 30075

800.374.7106 ph 800.374.4694 fax

www.eversafebuildings.com info@eversafebuildings.com

**Regional locations:** 

Delray Beach, FL International Export Services Construction Services

Dallas, TX Construction Office Contractor Training

Sacramento, CA SW Construction Office Dealer Training

Philadelphia, PA Facility Dealer Training and Construction Office







**************************************	
*^*^******* * * * * * * *	
*****	

AMERICAN MADE-AMERICAN PROUD

BUILT SAFE BUILT STRONG BUILT TO LAST! Copyright © 2009-2016 Eversafe Buildings